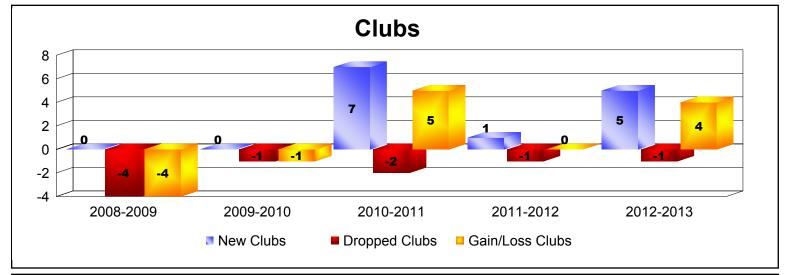
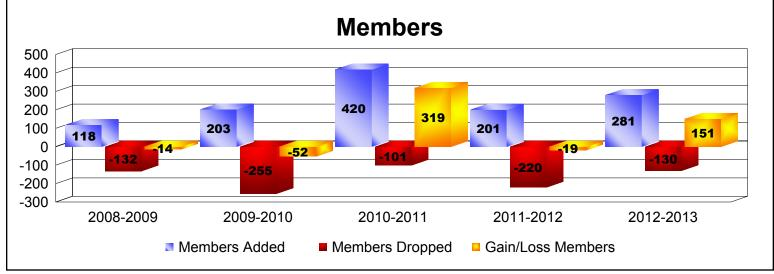
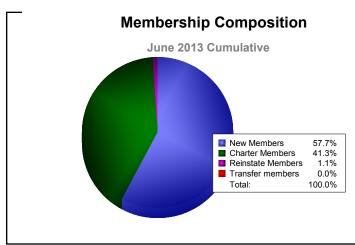
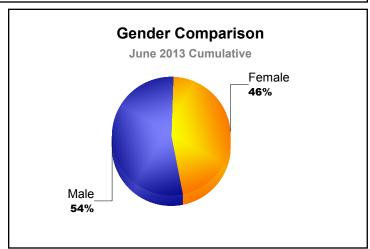
District M 1 As of June 2013 Cumulative

Year	New Clubs	Dropped Clubs	Gain/ Loss Clubs	New Members	Charter Members	Reinstate Members	Transfer Members	Total Member Added	Total Members Dropped	Gain/ Loss Members
2008-2009	0	-4	-4	113	0	4	1	118	-132	-14
2009-2010	0	-1	-1	73	0	129	1	203	-255	-52
2010-2011	7	-2	5	170	217	33	0	420	-101	319
2011-2012	1	-1	0	117	62	21	1	201	-220	-19
2012-2013	5	-1	4	162	116	3	0	281	-130	151
Average	3	-2	1	127	79	38	1	245	-168	77









MBR0065 Page 1 of 1 9/12/2013 11:21:55AM